SOUTH DRAWN



MA6-100 / 125 / 150 / 175 / 200 / 225 / 250 / 275 / 300

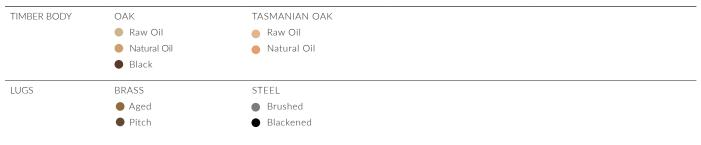
MANTEL-60 / linear

LINEAR LIGHT

Combining simplicity with elegance, this piece boasts clean, uncluttered lines and a slender form, making it a versatile addition to any space. It offers both up and down lighting options and is crafted from your choice of American Oak or Tasmanian Oak, each highlighting its natural beauty and unique character.

MADE IN MELBOURNE, AUSTRALIA

FINISHES



LAMP

POWER/TEMP

OUTPUT

CARE

SPECIFICATIONS

LEAD-TIME	Enquire at info@southdrawn.com.au
FINISH	Hardwax Oil
LUGS	Brass, Steel
CANOPY	Black or White. (95mm dia x 6mm H)
FLEX	2m, Black or White. (2 core) (Longer available on request)
SIZES (mm)	1000, 1250, 1500, 1750, 2000, 2250, 2500, 2750, 3000

mH)	AVG LIFETIME	50,000 hours
	CONTROL	Remote Driver: Non-Dimmable, Phase
	CONTROL	Dimmable, Dali Dimmable
), 2250, 2500,		

INSTALLATION	Pendants must be installed and wired by a qualified electrician.
WARRANTY	3 Years Manufactures Warranty

Ensure the electricity supply is switched off
before cleaning.
Remove dust with a soft dry cloth. Do not use
solvents or abrasive materials when cleaning.

CRI 95, Intergrated LED (24V)


1400 lm/m

20 W/m, 2700k, 3000k (Standard), 4000k

SOUTH DRAWN

MANTEL-60 / linear

MA6-100, MA6-125, MA6-150




Dims: 1500 mm L, 60mm H, 61mm D Weight: 4kg

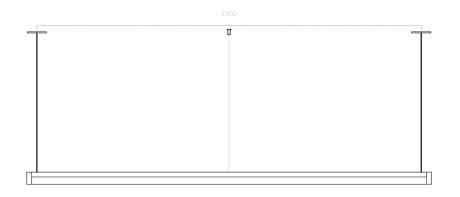
SOUTH DRAWN

MANTEL-60 / linear

MA6-175, MA6-200, MA6-225



Dims: 1750 mm L, 60mm H, 61mm D Weight: 4.5kg

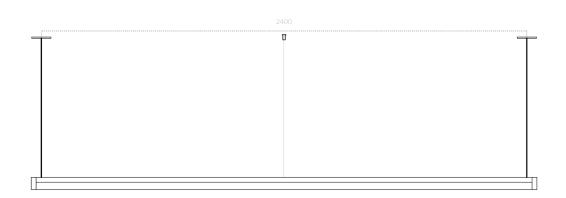


Dims: 2000 mm L, 60mm H, 61mm D Weight: 5kg

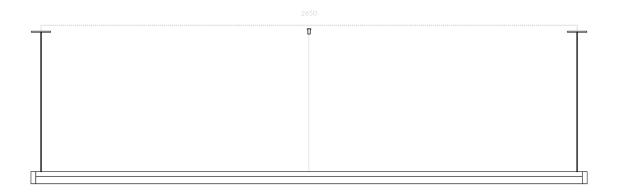
Dims: 2250 mm L, 60mm H, 61mm D Weight: 5.5kg

MANTEL-60 / linear

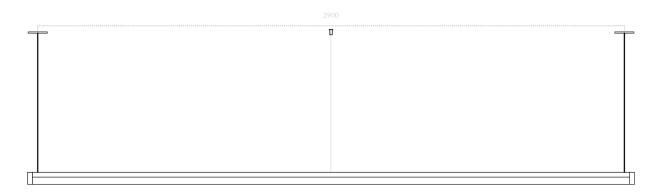
MA6-250, MA6-275, MA6-300







Dims: 2750 mm L, 60mm H, 61mm D Weight: 6.5kg



Dims: 3000 mm L, 60mm H, 61mm D Weight: 7kg