

 $\mathsf{MA4}\text{-}100 \ / \ 125 \ / \ 150 \ / \ 175 \ / \ 200 \ / \ 225 \ / \ 250 \ / \ 275 \ / \ 300$ 

# MANTEL-40 / linear

LINEAR LIGHT

Like its sibling, the Mantel-60, the Mantel-40 offers the same blend of simplicity and clean uncluttered lines, but with a slimmed down form.

Available in American Oak or Tasmanian Oak, each showcasing its unique character and inherent natural beauty it effortlessly becomes a versatile addition to any space.

MADE IN MELBOURNE, AUSTRALIA

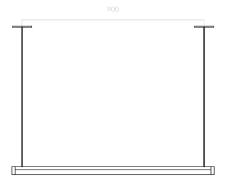
#### **FINISHES**

OAK	TASMANIAN OAK
Raw Oil	Raw Oil
<ul><li>Natural Oil</li></ul>	Natural Oil
<ul><li>Black</li></ul>	
BRASS	STEEL
<ul><li>Aged</li></ul>	Brushed
<ul><li>Pitch</li></ul>	● Blackened
	<ul><li>Natural Oil</li><li>Black</li></ul> BRASS <ul><li>Aged</li></ul>


### **SPECIFICATIONS**

LEAD-TIME	Enquire at info@southdrawn.com.au	LAMP	CRI 95, Intergrated LED (24V)
FINISH	Hardwax Oil	POWER/TEMP	20 W/m, 2700k, 3000k (Standard), 4000k
LUGS	Brass, Steel	OUTPUT	1400 lm/m
CANOPY	Black or White. (95mm dia x 6mm H)	AVG LIFETIME	50,000 hours
FLEX	2m, Black or White. (2 core) (Longer available on request)	CONTROL	Remote Driver: Non-Dimmable, Phase Dimmable, Dali Dimmable
SIZES (mm)	1000, 1250, 1500, 1750, 2000, 2250, 2500, 2750, 3000		
INSTALLATION	Pendants must be installed and wired by a qualified electrician.	CARE	Ensure the electricity supply is switched off before cleaning. Remove dust with a soft dry cloth. Do not use solvents or abrasive materials when cleaning.
WARRANTY	3 Years Manufactures Warranty	CARL	

**MANTEL-40** / linear MA4-100, MA4-125, MA4-150



Dims: 1000 mm L, 40mm H, 61mm D Weight: 2.5kg




Dims: 1250 mm L, 40mm H, 61mm D Weight: 3kg



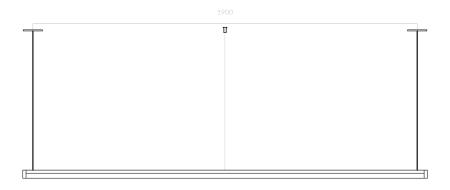
Dims: 1500 mm L, 40mm H, 61mm D Weight: 3.5kg

## MANTEL-40 / linear

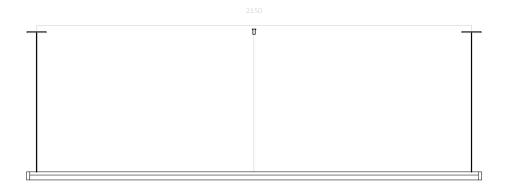
MA4-175, MA4-200, MA4-225



Dims: 1750 mm L, 40mm H, 61mm D Weight: 4kg



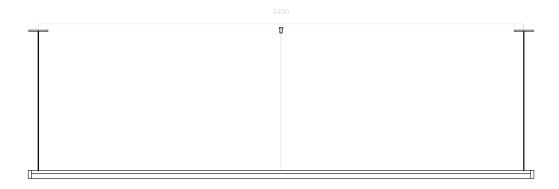
Dims: 2000 mm L, 40mm H, 61mm D Weight: 4.5kg




Dims: 2250 mm L, 40mm H, 61mm D Weight: 5kg

## MANTEL-40 / linear


MA4-250, MA4-275, MA4-300



Dims: 2500 mm L, 40mm H, 61mm D Weight: 5.5kg



Dims: 2750 mm L, 40mm H, 61mm D Weight: 6kg



Dims: 3000 mm L, 40mm H, 61mm D Weight: 6.5kg