



SM105 / 135 / 165 / 195 / 225 / 255

SEAM

LINEAR LIGHT

Seam is a sleek and understated form but is by no means basic. Its elegant simplicity can offer strong contrast within a space, by way of taking a backseat in order to hero its environment.

MADE IN MELBOURNE, AUSTRALIA

FINISHES					
POWDER COAT	Silver Grey	Rough Black	Deep Green	Bronze	Iron Grey
	🔿 Rough White	Brick Speckle	Deep Blue	Sandstone	

SPECIFICATIONS

LEAD-TIME	6 Weeks
FINISH	Aluminium, Powder Coated
CANOPY	Black or White. (80mm dia x 38mm H)
FLEX	Black or White. (2 core) Stainless Wire 2m, 3m or 4m lengths.
SIZES (mm)	1050, 1350, 1650, 1950, 2250, 2550

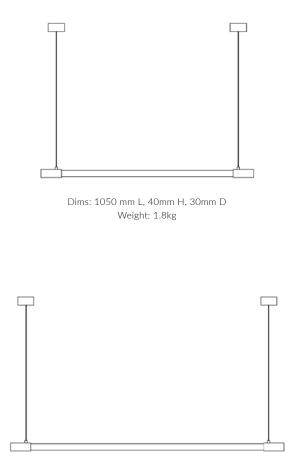
LAMP	CRI 95, Intergrated LED (24V)	
POWER/TEMP	20 W/m, 3000k 2700k, 3000k (Standard), 4000k	
OUTPUT	1400 lm/m	
AVG LIFETIME	50,000 hours	
CONTROL	Remote Driver: Non-Dimmable, Phase Dimmable, Dali Dimmable	

INSTALLATION	Pendants must be installed and wired by a qualified electrician.	
WARRANTY	3 Year Manufactures Warranty	C


CARE	Ensure the electricity supply is switched off before cleaning. Remove dust with a soft dry cloth. Do not use solvents or abrasive materials when cleaning.
------	---

SOUTH DRAWN





Dims: 1350 mm L, 40mm H, 30mm D Weight: 2kg



Dims: 1650 mm L, 40mm H, 30mm D Weight: 2.3kg

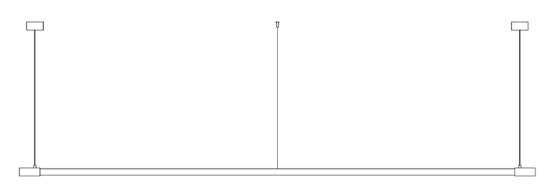
SOUTH DRAWN

SEAM

SM195, SM225, SM255



Dims: 1950 mm L, 40mm H, 30mm D Weight: 2.6kg



Dims: 2250 mm L, 130mm H, 75mm D Weight: 3kg

Dims: 2550 mm L, 40mm H, 30mm D Weight: 3.2kg